





Camping and Caravan Guide in Vegetation Cover Areas



Contents





Sometimes, life moves so fast that we forget to slow down and reconnect with what truly matters. Nature can ground us, reminding us of life's simple joys. Step away from the noise, leave the stress behind, and let the great outdoors work its magic. Out here, time feels slower, moments become richer, and peace feels tangible.

Imagine rugged mountains touching the sky, golden sands stretching endlessly, and vibrant greenery breathing life into the land. These are not just landscapes; they are invitations to rediscover your connection to the Earth and rekindle your sense of wonder.

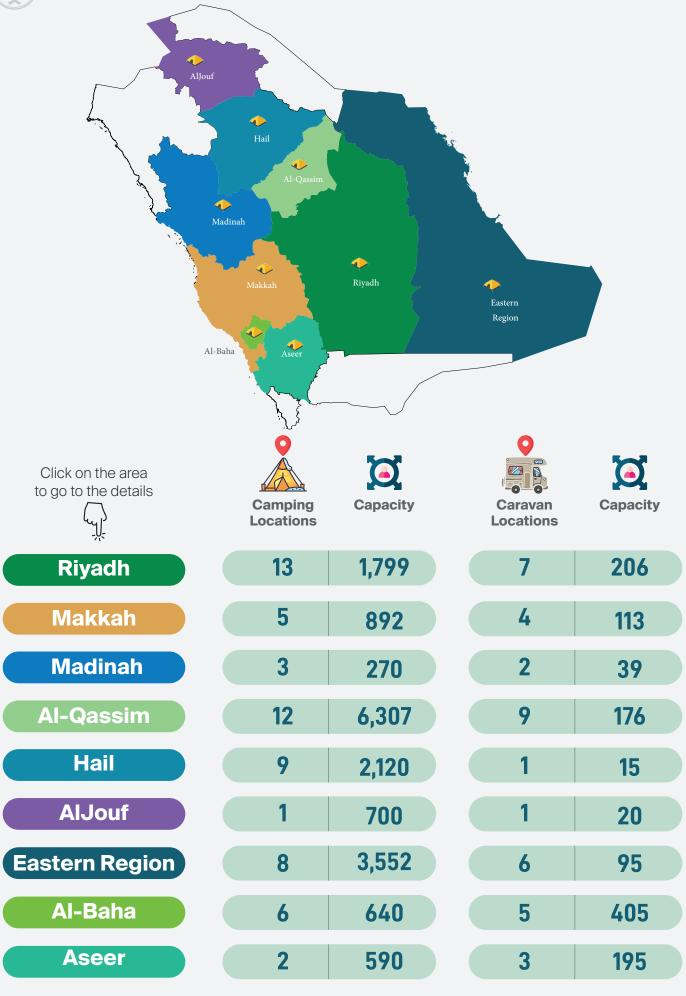
In Saudi Arabia, camping isn't just an activity—it's a cultural tradition and a way of life. Whether it's sharing stories around a glowing campfire, sipping freshly brewed coffee, or gazing up at a sky full of stars, camping offers a rare opportunity to reflect, recharge, and reconnect with both nature and yourself.

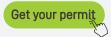
This guide is your companion for creating unforgettable outdoor experiences. From finding the best campsites, packing the essentials, embracing local customs, and staying safe, we've thought of everything to help you camp confidently. Prepare to immerse yourself in the beauty









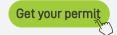




Riyadh Region



Ŷ ₩ E Park	Province	Camping Capacity	☐-☐ ☐ ☐ ☐ ☐ ☐ ☐ ☐ ☐ ☐ ☐ ☐ ☐ ☐ ☐ ☐ ☐ ☐ ☐	Location
Saad National Park	Rumah	448	12	Click here
Saad Sand Dunes	Rumah	500	-	Click here
Thadiq National Park	Thadiq	60	20	Click here
Al-Ghat National Park	Al-Ghat	50	20	Click here
Al-Sulabaikh National Park	Al-Ghat	6	-	Click here
Jabala National Park	Dawadmi	32	14	Click here
Aba Samri National Park	Marat	185	50	Click here
Al-Zulfi National Park	Al-Zulfi	124	40	Click here
Warat National Park	Al-Majma'ah	24	-	Click here
Shaqra Wilderness Sand Dunes	Shaqra	70	-	Click here
Al-Ghalghal and Al-Dura'i National Park	Al-Aflaj	50	-	Click here
Al-Rahmaniya Wilderness Park	Al-Kharj	50	50	Click here
Al-Ahwar Meadow	Marat	200	-	Click here





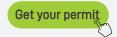


Makkah Region Madinah Region



₹ ¥ E Park	Province	Camping Capacity	Caravans Capacity	Location
Al-Jumum National Park	Al Jumum	225	10	Click here
Al-Buhaita National Park	Taif	221	40	Click here
Saiysad National Park	Taif	345	50	Click here
Wadi Qudaid National Park	Jeddah	79	13	Click here
Khulais National Park	Khulais	22	-	Click here

Park	Province	Camping Capacity	Caravans Capacity	Location
Albaidha National Park	Madinah	150	25	Click here
Aba Al-Jood Wilderness Park	Madinah	75	-	Click here
Alqa National Park	Madinah	45	14	Click here



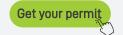




Al-Qassim Region



Park	Province	Camping Capacity	ত্রি-চ্রি Caravans Capacity	Location
Al Qassim National Park	Buraydah	712	30	Click here
Al-Ghadha Park	Unayzah	388	10	Click here
Unayzah National Park	Unayzah	407	31	Click here
Takhfa National Park	Takhfa	668	30	Click here
Al-Mutlaa Dam National Park	An Nabhaniyah	133	-	Click here
Almaniyah National Park	Al Mithnab	126	15	Click here
Al-Asyaf National Park	Al Bukayriyah	575	15	Click here
Salasil National Park	Al Bukayriyah	671	-	Click here
Al-Asyah National Park	Al-Asyah	773	15	Click here
Al Badayea National Park	Al Bukayriyah	584	15	Click here
Al-Mustawi National Park	Ash Shimasiyah	659	-	Click here
Al-Qashayea National Park	Ar Rass	611	15	Click here







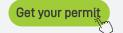
Hail Region Allawf Region



Park	Province	Camping Capacity	Caravans Capacity	Location
An Niayy Park	Ash Shinan	240	15	Click here
Ash Shinan Park	Ash Shinan	234	-	Click here
Al-Adwah Park	Ash Shinan	235	-	Click here
Al-Mualajah Park	Sumaira'a	234	-	Click here
Al Hulayfah Alualya Park	Al Hait	236	-	Click here
Wildlife Park	Baqaa	235	-	Click here
Albaidha Park	Baqaa	234	-	Click here
Gsare Ghzwar Park	Al Ghazalah	238	-	Click here
Al-Tunaib Park	Al Ghazalah	234	-	Click here
Park	© Province	Camping Capacity	Caravans Capacity	Location

700

Sakaka



Hadeeb National Park



Click here

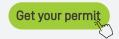
20



Eastern Region



Ç ₩ Park	Province	Camping Capacity	চি-চি Caravans Capacity	Location
Al-Uyun Lake Park	Al Ahsa	342	15	Click here
Asfar Lake Park	Al Ahsa	279	15	Click here
Jubail Camps in Fadhili	Jubail	798	-	Click here
Al-Khafji National Park	Al-Khafji	767	20	Click here
Nairyah National Park	Nairyah	22	20	Click here
Hafar Al-Batin Park	Hafar Al-Batin	20	15	Click here
Naqrat Al-Sayd Park	Hafar Al-Batin	24	10	Click here
As Suairah National Park	Hafar Al-Batin	1300	-	Click here



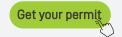




Al-Baha Region



	∰ ∰ Park	Province	Camping Capacity	Caravans Capacity	Location
	Nawan National Park	Al Makhwah	289	20	Click here
	Wadi Khaitan Park	Baljurashi	59	-	Click here
	Wadi Al-Aleeb	Al-Hajra	52	-	Click here
(Qimam National Park	Baljurashi	110	175	Click here
	Al-Wadi Park	Baljurashi	-	150	Click here
	Al-Aqiq National Park	Al-Aqiq	80	40	Click here
	Dharak National Park	Al Mandaq	50	20	Click here



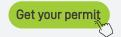




Aseer Region



Ŷ E Park	Province	Camping Capacity	Earavans Capacity	Location
Tur Al Yazeed Park	Abha	230	-	Click here
Tamniah National Park	Abha	-	100	Click here
Alsharaf National Park	Tanomah	360	-	Click here
Al-Shathitha National Park	Al Namas	-	50	Click here
Al Salaf National Park	Al Namas	-	45	Click here







How to Get Your Camping Permit?

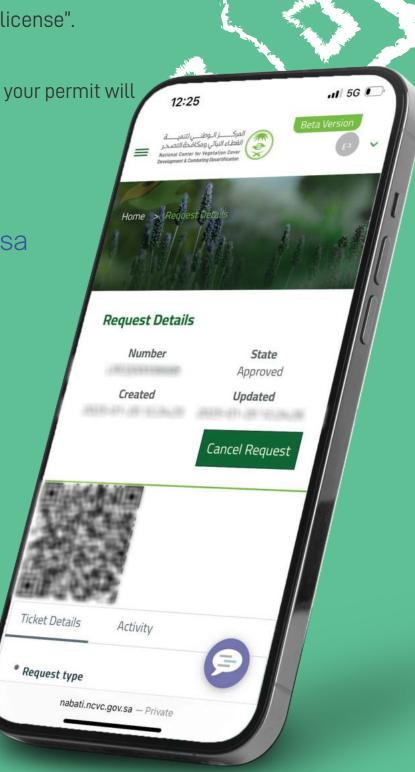
Visit the Nabati Platform: nabati.ncvc.gov.sa

2 Select the "Request Camping license".

Fill out the form, hit submit, and your permit will be issued instantly.

For questions or support, email us at

emailcamping@ncvc.gov.sa







FAQs

What's the maximum camping duration?
Up to three months.

Can I reserve multiple locations for the same date?
No, only one location can be booked per date.

What is "Location" in the tables?
These are entry points for designated camping and caravan areas.







Camping Essentials

Make sure your permits and ID are ready

Locate your camping location and check the weather forecast

Plan your route in advance in case you lose your phone signal

Check your car's fuel range

Stay within reach, especially if you're not an experienced camper

Set up camp on level ground with natural wind barriers

Avoid pitching your tent in flood-prone areas like valleys or slopes

Get to your spot before sunset to familiarize yourself with the area

Double-check your gear and make sure you've packed everything you'll need for your trip Inspect your car to ensure it's in top shape before you hit the road

Enable GPS location services so rescue teams can locate you in an emergency (Just in case)





Planning Your Trip

Pick Your Camping Friends Wisely

A great camping trip starts with the right people. Choose a group that:

Good character and strong values

Experience with camping and outdoor adventures

A positive and trusting relationship with you

Skills or qualities that add value to the trip, whether practical or meaningful

A calm, thoughtful, and courageous mindset

Selflessness and a fun, easygoing personality

Prep Your Vehicle: Your vehicle is the backbone of your trip. Make sure it's in top condition:

Change the oil and filter if needed

| Check your | battery's condition Pack a first-aid kit

Pack a tire-changing kit

Bring a tow rope

Bring an air pump

Inspect your tires and ensure the spare is good to go (don't forget to check air pressure)

Make sure all car documents (license, registration, etc.) are up-to-date

Don't leave without a flashlight





Pack Like a Pro





General Essentials

	Sleeping Gear:	Seatin	ng Essentials
	Tent, sleeping bag		rp or canopy for protection m rain or wind
	○ Warm blanket	☐ Cu	shions or backrests for added comfort
	VValifi blanket	☐ A f	ire pit base
		☐ Lig	hting for the seating area
		□ Ar	nat or rug for the ground
Co	ffee and Tea Kit Essentials		
	Ezzaba	Essen	tial Supplies
	Coffee	☐ Wa	ater for drinking and cooking
	☐ Tea	Oil	., ghee, or butter
			eat, chicken, or fish
	Sugar	☐ Pr	e-diced onions and garlic
	Spices for hot drinks	☐ Fr	esh tomatoes
	(like cardamom, ginger, and cloves)	☐ Ve	getables (optional)
			ices (salt, black pepper, cumin,
	☐ A coffee pot (Dallah)and cups	_	prika, mixed spices)
	☐ A kettle and tea mugs		our
			ney
	A thermos to keep drinks hot		ead
		☐ Po	wdered milk
	Water for cleaning	☐ Fr	uits
	Trash bags and a	☐ Ca	nned goods (tuna, beans, etc.)
	small trash bin	☐ Eg	gs
		☐ Ch	estnuts
		Sn Sn	acks and chilled drinks



Cooking Gear	Grilling Tools
Pots (large or small)	☐ Camping stove and lighter
☐ Knife and cutting board	☐ Grill rack
Frying pan and wooden spoon	 Cooler for frozen or perishable foods
Knives, forks, and spoons	☐ BBQ mesh
Disposable plates and cups	☐ Firewood or imported charcoal
☐ Dish soap and sponge	
Portable gas stove	☐ Fire starters
□ Can opener	☐ Aluminum foil
☐ Table cover	□ BBQ tongs
Car Essentials	Clothing
☐ Spare car key	☐Sturdy hiking boots
Flashlight	☐ Warm or wool clothing
☐ Air pump and tire	─ Wool socks
pressure gauge	☐ Jacket or a cozy fur-lined cloak
Emergency car light	☐ Quick-dry shirts
☐ Tow rope☐ Power inverter for	☐ Hat and sunglasses
charging devices	Hygiene Supplies
☐ Fire extinguisher	
Shovel	☐ Water container
Offline maps or GPS	Toothbrush and toothpaste
for off-road trips	Towel
	Wet wipes and tissues
	∩Toilet naner





Personal Care	Safety Gear
Sunscreen	☐ First-aid kit
☐ Lip balm	Any necessary medications
Skin moisturizer	
Entertainment	Extras
☐ Portable speaker	Pocket knife
□ Book or novel	Spare batteries
☐ Pre-downloaded movies	Power bank
or shows Binoculars	☐ Camera
For Group Trips	
Seating Setup	
Canopy or tarp for shade	☐ Card games
☐ Comfortable cushions	Frisbee
□ A large rug or mat	□ Football or volleyball
☐ Board games	





Safety Guidelines

Sand Trapping

If your car gets stuck in the sand, start by giving the gas pedal a light push. If the car moves forward, you're good to go. If it doesn't budge, it's clear that you're sand-trapped

What to Do if Your Car Gets Sand Trapped

Stop the car and step out to assess the situation. Check how deeply your tires are buried and plan your next move

Lower your tire pressure to 10–15 psi and switch to low-range (4WD) for better traction

Ease onto the gas pedal gently. Avoid sudden or hard accelerations—smooth, steady pressure works best

If that doesn't work, try placing boards, mats, or anything sturdy under the tires for extra grip. You can also dig a path for the wheels. Rock the car back and forth in small movements to build momentum

If none of this works and the situation gets worse, stop trying. Don't dig yourself in deeper—wait for help or find someone nearby who can assist





Desert Survival

Common Reasons for Getting Lost or Stranded The most common causes of getting lost or stranded in the desert include:

- 1 Heading into the desert without a solid plan
- Traveling with only one vehicle
- 3 Lack of knowledge about the terrain and surroundings
- Not carrying a GPS device
- No access to satellite communication equipment
- Not bringing enough food and water to sustain the trip
- 7 Choosing to walk during the heat of the day
- Not knowing how to recover a stuck vehicle
- Panic or psychological stress caused by fear of the situation
- Failing to inform family or friends of your plans and location
- Using a vehicle that hasn't been properly checked or prepared
- Pre-existing health conditions like diabetes, heart issues, or high blood pressure
- Poor physical fitness or stamina
- Not confirming network coverage in the area
- Traveling without someone experienced in desert navigation
- 16 Inexperience with off-road driving
- Driving at night without understanding the terrain or directions
- Having an inexperienced trip leader who can't handle emergencies







What to Do if You Get Stranded in the Desert

Stay calm and don't panic. Keeping a clear head is essential

Check your water and food supplies, and ration them carefully to make them last as long as possible

Look around for anything edible, like plants or small animals, if absolutely necessary

Inspect your car to figure out the problem. If it's something you can fix, do it; if not, don't waste energy

If your car can't be repaired, take off a tire and burn it each morning to create a visible smoke signal for rescuers

Break off the car's side mirrors and use them to reflect sunlight towards planes or people in the distance

Stay out of the sun entirely and avoid physical activity during the hottest parts of the day

Get your bearings and think about the nearest place with network coverage or landmarks that could help you navigate

Use rocks or anything you can find to create a giant SOS on the ground so it's visible to rescue teams from the air







Sand Trapping Can Be Very Dangerous

Sand trapping is extremely dangerous for those who aren't experienced or who attempt it at the wrong time or in the wrong place



It's also not something essential to enjoy the desert







Understanding Camping Lingo

Safi

Light sand drifts across the desert with the wind, especially near highways

Ezzaba

Your go-to camping kit bag — packed with all your cooking, food, and coffee supplies

Ma'ameel

Your coffee and tea kit. Some people also use this word for cooking gear

Farwa

A cozy fur-lined cloak to keep you warm when the desert night gets chilly

Sleeping Mat

Your traditional desert bedroll — often called a "Campbell"

Dhiraya

Metal sheets placed around the fire to keep the wind from putting it out while cooking

Riwaq / Shira'a

A thick fabric used to create a windbreak or add some privacy around your campsite





Choosing the Right Tent

Desert Tents

Light and sand-proof, perfect for the dunes

Beach Tents

Moisture-resistant and secure in coastal winds

Mountain Tents

Sturdy and insulated for cold, windy terrains

Traditional Tents

Spacious and timeless, ideal for extended stays

Canopies

Quick to set up and great for short trips or shade





Campfire Cuisine

Breakfast Favorites

Shakshuka: Eggs simmered with tomatoes, onions, spices, and served with fresh bread

Foul (Fava Beans): Fava beans mixed with olive oil, spices, tomatoes, and onions, paired with warm bread

Marasee'/Masabee' (Traditional Pancakes): Soft pancakes made with eggs, flour, powdered milk, yeast, turmeric, and topped with honey

Dry Food and Canned Options: Cream cheese, cheese cubes, tuna, honey, labneh, za'atar, and more

Sauteed Liver (Kibda): Pan-seared liver with onions, bell peppers, spices, and a splash of oil

Lunch & Dinner

Kabsa: Spiced rice with chicken or lamb

Grilled Meats: Easy, flavorful, and perfect for sharing

Muqalqal: Quick-cooked meat stew with spices

Shacks

Qurs (Flatbread): A traditional flatbread made with whole wheat flour, ghee, and yeast, with optional extras

Karak Tea: A spiced tea blend with evaporated milk, sugar, cardamom, and cloves

Ginger Milk: A comforting warm drink made with tea, milk, sugar, and a kick of fresh ginger

Hanini: A hearty mix of whole wheat flour, dates, butter, and water, perfect for energy

Roasted Potatoes: Oven-roasted potatoes stuffed with cheese and sweet corn

Chestnuts (Abu Farwa): Delicious roasted chestnuts, ideal for a cozy snack





Leave No Trace

- Only light fires in designated areas
- Respect wildlife and leave plants undisturbed
- Pack out everything you pack in—including trash
- Leave your campsite better than you found it
- Keep noise levels low to preserve the peace





المركــــز الـوطنــي لتنميـــة الغطاء النباتي ومكافحة التصحر National Center for Vegetation Cover Development & Combating Desertification

